TEMPERATURE REGULATION OF PECAN (CARYA ILLINOENSIS WANGENH. K. KOCH) SEED GERMINATION MEDIATED BY FOUR ENDOGENOUS HORMONES

TINGTING XUE, JIA LIU¹ AND YONGBAO SHEN*

College of Forestry, Nanjing Forestry University, Nanjing, China

Keywords: Pecan, Seed germination, Hormones, Germination temperature

Abstract

There was a little temperature-dependent change in the four endogenous hormones (IAA, GA₃, ZR and ABA) content of pecan (*Carya illinoensis*) seeds. Significant change of endogenous IAA, GA₃ and ZR contents was observed during seed imbibition and after endocarp breaking. It suggested temperature regulation of pecan seed germination is not mediated by the four endogenous hormones contents.

Introduction

Carya illinoensis Wangenh. K. Koch belonging to the family Juglandaceae originated from North America. It is a tree species with important economic value and grown extensively in China for its edible nuts (Zheng *et al.* 2017). The freshly harvested pecan seeds have a little nondeep physiological dormancy (PD) or conditional dormancy. The freshly harvested pecan seed germinate only over a narrow range of temperature. The optimum germination temperature is 3 to 35°C (Van and Dimalla 1976, Dimalla and Van 1977, Xue *et al.* 2017a). The germination percent of freshly harvested pecan seed were about 84% at 30 to 35°C and 48% at 25°C (Xue *et al.* 2017a). The germination per cent of the pecan seed treated by cold stratification for 60 days is about 95 at 25 to 35°C. The conditional dormancy limits the seedlings production, but the temperature signaling pathways in seeds germination are poorly understood.

Seed germination and dormancy are regulated by light, temperature, and hormones (Kim *et al.* 2008, Piskurewicz *et al.* 2009, Park *et al.* 2011). ABA (abscisic acid) and GA₃ are widely identified to be the seed germination and dormancy regulator (Graeber *et al.* 2012, Hoang *et al.* 2014).

ABA is recognized to be a major positive regulator of both an induction of dormancy and a protector of the dormant (Finch-Savage and Leubner-Metzger 2006, Tan *et al.* 2018). GA₃ is another important hormone, which breaks seed dormancy and causes germination (Graeber *et al.* 2012). Seed dormancy may depend on the balance of ABA and GA₃ (Finch-Savage and Leubner-Metzger 2006). ABA and GA₃ are an important regulator of thermoinhibition of lettuce seed germination (Takeru *et al.* 2004).

IAA is a well-known regulator of plant growth and development, and may be a regulator of seed dormancy and germination (Zhao 2010). Exogenous IAA inhibit wheat seed germination (Ramaih *et al.* 2003). The inhibition of ABA on embryonic axis elongation during seed germination is mediated by IAA (Belin *et al.* 2009, Liu *et al.* 2013). Zeatin riboside (ZR) is identified as endogenous cytokinins in dry Zea mays seed (Hocart *et al.* 1988) and previous study showed cytokinins had a positive effect on seed germination (Radomirka *et al.* 2006).

Endogenous IAA, GA₃, ZR (zeatin riboside), and ABA during pecan seed germination at three temperatures using enzyme-linked immunosorbent assay were quantified. This work will add

^{*}Author for correspondence: <ybshen@njfu.com.cn>. ¹College of Civil and Architecture and Engineering Chuzhou University, China.

current understanding of endogenous hormones in temperature regulation of pecan seed germination.

Materials and Methods

Pecan (*Carya illinoensis* Wangenh. K. Koch) 'Jinghua' seeds produced in Sihong County, Jiangsu Province, China were provided by Jiangsu Academy of Forestry in 2018. Freshly harvested seeds dried and stored in a dry and well-ventilated room and test the seed viability as Xue *et al.* (2017b).

Seeds of similar size were selected for seed germination treatment. Three biological replicates were used and 50 seeds were included in each replicate.

Seeds were placed in water for 10 days at room temperature (15 - 25°C), the seeds were collected at 0, 5 and imbibition 10 day stages. After imbibition, seeds were transferred to germination boxes with wet cotton, and placed in an incubator at 15, 25 and 30°C for 30 days under dark conditions for three replicates. The seeds were collected at different germination stages (2, 4, 6 and 12 day after imbibition and two special stages: seed endocarp breaking and seed radicle protrusion).

The changes of seed moisture content were tested (determined gravimetrically from 3×10 g kernel by weighing kernel before and after drying in an oven (103°C) for about 24 hrs (Xue *et al.* 2018) and the germinated seeds were recorded to calculate the seed germination rate.

About 0.5 g fresh weight (FW) of samples was taken, and the endogenous IAA, GA₃, ZR and ABA were extracted following previous research (Liu *et al.* 2016). The samples were homogenized with 80% (v/v) methanol (5 ml), which contained 1 mmol/l butylated hydroxy-toluene (BHT). The extracting solution was passed through Chromosep C¹⁸ columns (C¹⁸ Sep-Park Cartridge, Waters Corp. Millford, MA, USA), and the fractions were vacuum dried at 40°C and dissolved in 1 ml of phosphate-buffered saline (PBS) containing 0.1% (v/v) Tween 20 and 0.1% (w/v) gelatin (pH 7.5) for enzyme-linked immunosorbent assay (ELISA). The quantification of IAA, GA₃, ZR and ABA was performed by ELISA as formerly explained by Liu *et al.* (2016).

The data were analyzed using SPSS 20.0. The means were tested by the least significant difference method at p < 0.05 (LSD = 0.05).

Results and Discussion

The absorption of seed moisture can accelerate seed metabolism and affect hormones by seed upon imbibition. The water content of pecan seed kernels was only 4% at first. After 10 day of water absorption, the water content of the seeds was stable at 28%. The change of seed moisture content in 15, 25 and 30°C did not have a significant difference and temperature did not have a significant effect on the seed moisture content. After seed endocarp breaking, the water content increased rapidly again, the seed water content when seed endocarp breaking was 26% and seed water content when seed radicle protrusion was 46% (Fig. 1).

No seed germinated at 15°C and only 4% seeds germinated at 25°C in 22 days. But at 30°C, the seed germination rate was 22% on the 14th day (i.e, placed in the incubator for 4 days), and on the 22nd day, the germination rate was 86% (Table1). These results showed that temperature affect the pecan seed germination significantly and the germination percentage had significant difference at three temperature.

During seed development, endogenous ABA will accumulate continuously, preventing seed germination by inducing seed dormancy. However, during the seed germination progress, the

content of ABA continued to decrease, while the content of GA_3 increased continuously during the process of water absorption and stratification (Kai *et al.* 2015).

Temp./°C	Time/days	Germination rate (%)
Room temp.	0	0
	5	0
	10	0
15	12	0
	14	0
	16	0
	22	0
25	12	0
	14	0
	16	0
	22	4
30	12	0
	14	22
	16	37
	22	86

Table 1. The seed germination rate of pecan seeds germinated in different temperatures.

In the progress of pecan seed germination, the endogenous GA_3 are shown in Figs 2 - 3. The GA_3 contents of fresh and dry weight had significantly change, GA_3 content showed a trend of sharp rise following sharp decline during the imbibition stage (0 to 10 days). Although there was a significant difference in GA_3 content of fresh weight (Fig. 2) at 15, 25 and 30°C, the change was small, and the GA_3 content of dry weight was not significantly different at 15, 25 and 30°C (Fig. 3). It showed that different temperatures did not cause differences in the hormone metabolism of pecan seed endogenous GA_3 , the difference in GA_3 content was of fresh weight only due to the difference in moisture content of the seed kernel. The GA_3 content of fresh and dry weight increased sharply when seed endocarp broken and seed radicle protrusion took place.

In the progress of pecan seed germination, the endogenous ABA are shown in Figs 4 - 5. During the imbibition days, the content of ABA did not change significantly, but the ABA content of fresh weight decreased because of the seed moisture content increased. Although there was a significant difference in ABA content of fresh weight (Fig. 4) at 15, 25 and 30°C, the change was less and the ABA content of dry weight was not significantly different at 15, 25 and 30°C (Fig. 5). It showed that different temperatures did not cause differences in the hormone metabolism of pecan seed endogenous ABA, the difference in ABA content is of fresh weight only due to the difference in moisture content of the seed kernel. Both the endogenous ABA content kept stable when the seed endocarp broken and seed radicle protrusion took place.

Fig. 6 showed that the balance of ABA/GA₃ decreased when seed endocarp breaking. The balance of ABA/GA₃ has a significant effect on seed germination (Kai *et al.* 2015).

In the progress of pecan seed germination, the content of endogenous IAA changed relatively smoothly the endogenous IAA (Figs 7 - 8). During the 0 to 10 day,. During the imbibition days, the content of IAA rises slowly. And the content of IAA fluctuated at 15, 25 and 30°C. The IAA contents of fresh weight (Fig. 7) under the three temperature conditions were significantly different at 12, 14, 16 and 22 day, but the IAA content of dry weight was only significantly

different at 20 day and the IAA content at 25°C was significantly higher than 15°C and 30°C. The IAA content of fresh and dry weight increased sharply when seed endocarp broke and seed radicle protrusion happened.

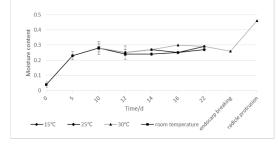
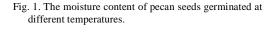
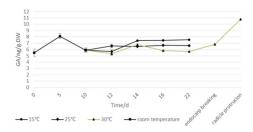


Fig. 2. Changes of GA₃ content of fresh weight during pecan seeds germination at different temperatures (FW means fresh weight).







100 ABA/ng/g,FW

80 60 40

Fig. 4. Changes of ABA content of fresh weight during pecan seeds germination at different temperatures (FW means fresh weight).

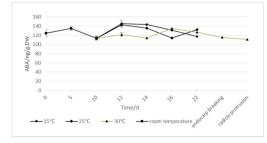


Fig. 6. Changes of the balance of ABA and GA3 during pecan seeds germination at different temperatures.

Fig. 3. Changes of GA₃ content of dry weight during pecan seeds germination at different temperatures (DW means dry weight).

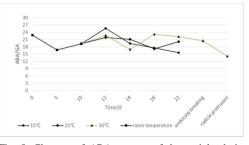



Fig. 5. Changes of ABA content of dry weight during pecan seeds germination at different temperatures (DW means dry weight).

In the progress of pecan seed germination, the endogenous ZR are shown in Figs 9 - 10. During the 0 to 22 day, the content of endogenous ZR changed relatively smoothly. During the imbibition days, the content of ZR did not change significantly. And the content of ZRt showed a trend of sharp rise and then sharp decline at 1, 2 and 30°C.

The ZR contents of fresh and dry weight (Figs 9 - 10) under the three temperature conditions were significantly different at 14 and 16 day, and the ZR content at 15°C was significantly higher

than 2 and 30°C. Both the ZR content of fresh or dry weight increased sharply when seed endocarp broke and seed radicle protrusion took place.



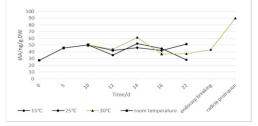


Fig. 8. Changes of IAA content of dry weight during pecan seeds germination at different temperatures (DW means dry weight).

Fig. 7. Changes of IAA content of fresh weight during pecan seeds germination at different temperatures (FW means fresh weight).

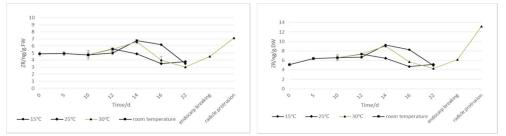


Fig. 9. Changes of ZR content of fresh weight during pecan seeds germination at different temperatures (FW means fresh weight).

Fig. 10. Changes of ZR content of dry weight during pecan seeds germination at different temperatures (DW means dry weight).

Seed germination is considered to be the most sensitive of all stages of plant growth and is influenced by a variety of environmental stresses. Seed germination in many plant species it is influenced by temperature. High temperature often causes damage to the germinated seeds (Piramila *et al.* 2012, Hasanuzzaman *et al.* 2013), but high temperature promotes pecan seed germination, although germinated pecan seeds need to be removed to a lower temperature (about 15 - 25°C) for the growing of seedlings.

Model for the regulation of dormancy and germination by ABA and GA₃ in response to the environment (Finch-Savage and Leubner-Metzger 2006) suggest that ambient environmental factors (e.g. temperature) affect the ABA/ GA_3 balance and the sensitivity to these hormones and the germination seed with nondeep PD is influenced by ABA and GA₃. Plant hormones have great impact on regulating seed germination (Muller et al. 2006). Studies indicated that ABA has an effect on delaying the radicle expansion, which restrained seed germination (Graeber et al. 2010). GA₃ has an antioxidant effect on ABA (Miransari and Smith 2014), GA₃ can promote the production of α -amylase, thereby promoting seed germination (Yamaguchi 2008, Liu *et al.* 2016). ABA/GA₃ balance is very important during seed germination. Two major features of the ABA/GA balance were worth considered: the balance of hormone levels and the balance of the signaling cascades. ABA was reported to be involved in the inhibition of GA biogenesis, and GA₃ negatively affects ABA biogenesis during seed germination too (Seo et al. 2006, Shu et al. 2013). In addition, auxins and cytokinins also play an important role in regulating seed germination, and cytokinins are active throughout the seed germination process (Riefler et al. 2006, Kai et al. 2015, Liu et al. 2016). ZR promotes RNA and protein synthesis by regulating cytokinesis (Satendra et al. 2016).

Therefore, is regulation temperature of pecan seed germination mediated by hormones? However, it does not support this hypothesis that there was little temperature-dependent change in the four endogenous hormones contents in pecan seeds. The results provide more ideas for understanding the temperature signaling pathways in seeds germination and the relationship between seed dormancy and germination.

In addition, significant increase of endogenous IAA, GA₃ and ZR contents was observed after endocarp breaking. It suggests the key point of developmental physiological switch from the germination to the seedling program is an endocarp breaking but radicle protrusion. And, the seed endocarp breaking was about 12 hrs earlier than seed radicle protrusion.

There was little temperature-dependent change in endogenous ABA, GA₃, IAA and ZR contents in pecan seeds. Significant increase of endogenous IAA, GA₃ and ZR contents was observed after endocarp breaking. Significant change of endogenous IAA and GA₃ contents was observed during seed imbibition. It suggested temperature regulation of pecan seed germination is not mediated by the four endogenous hormones contents.

Acknowledgement

The work is supported by the National Natural Science Foundation (Grant No. 32001310), Chuzhou University Start-up Foundation for Research (2020qd33).

References

- Belin C, Megies C, Hauserova E and Lopez-Molina L 2009. Abscisic acid represses growth of the Arabidopsis embryonic axis after germination by enhancing auxin signalling. Plant Cell **21**: 2253-2268.
- Dimalla GG and Van SJ 1977. The effect of temperature on the germination and endogenous cytokinin and gibberellin levels of pecan nuts. Z. Pflanzenphysio **82**: 274-280.
- Finch-Savage WE and Leubner-Metzger G 2006. Seed dormancy and the control of germination. New Phytol. **171**: 501-523.
- Graeber K, Linkies A, Muller K, Wunchova A, Rott and Leubner Metzger G 2010. Cross-species approaches to seed dormancy and germination: Conservation and biodiversity of ABA-regulated mechanisms and the Brassicaceae DOG1 genes. Plant Molecular Biol. **73**:67-87.
- Graeber K, Nakabayashi K, Miatton E, Leubner-Metzger G and Soppe WJ 2012. Molecular mechanisms of seed dormancy. Plant Cell Environ. 35:1769-1786.
- Hasanuzzaman M, Nahar K, Alam MM, Roychowdhury R and Fujita M 2013. Physiological, biochemical, and molecular mechanisms of heat stress tolerance in plants. Int. J. Mol. Sci. **14**: 9643-9684.
- Hoang HH, Sechet J, Bailly C, Leymarie J and Corbineau F 2014. Inhibition of germination of dormant barley (*Hordeum vulgare* L.) grains by blue light as related to oxygen and hormonal regulation. Plant Cell Environ. 37:1393-1403.
- Hocart CH, Badenoch-jones J, Parker CW, Letham DS and Summons RE 1988. Cytokinins of dry *Zea mays* seed: quantification by radioimmunoassay and gas chromatography-mass spectrometry. Journal of Plant Growth Regulation **7**: 179-96.
- Kai S, Liu XD, Xie Q and He ZH 2015. Two faces of one seed: Hormonal regulation of dormancy and germination. Molecular Plant 9(1): 34-45.
- Kim SG, Lee AK, Yoon HK and Park CM 2008. A membrane-bound NAC transcription factor NTL8 regulates gibberellic acid-mediated salt signalling in Arabidopsis seed germination. Plant J. 55:77-88.
- Liu A, Gao F, Kanno Y, Jordan MC, Kamiya Y, Seo M and Ayele BT 2013. Regulation of wheat seed dormancy by after ripening is mediated by specific transcriptional switches that induce changes in seed hormone metabolism and signalling. PLoS One **8**: 56570.
- Liu Y, Xu H, Wen XX and Liao YC 2016. Effect of polyamine on seed germination of wheat under drought stress is related to changes in hormones and carbohydrates. J. Integrat. Agric. **15**(12): 2759-2774.
- Miransari M and Smith DL 2014. Plant hormones and seed germination. Environ. Experim. Bot. 99:110-121.

TEMPERATURE REGULATION OF PECAN SEED GERMINATION

- Muller K, Tintelnot S and Leubner-Metzger G 2006. Endosperm limited Brassicaceae seed germination: Abscisic acid inhibits embryo-induced endosperm weakening of *Lepidium sativum* (cress) and endosperm rupture of cress and Arabidopsis thaliana. Plant Cell Physiol. **47**: 864-877.
- Park J, Kim YS, Kim SG, Jung JH, Woo JC and Park CM 2011. Integration of auxin and salt signals by the NAC transcription factor NTM2 during seed germination in Arabidopsis. Plant Physiol. **156**: 537-549.
- Piramila BHM, Prabha AL, Nandagopalan V and Stanley AL 2012. Effect of heat treatment on germination, seedling growth and some biochemical parameters of dry seeds of black gram. Int. J. Pharm. Phytopharmacol. Res. 1: 194-202.
- Piskurewicz U, Tureckova V, Lacombe E and Lopez-Molina L 2009. Farred light inhibits germination through DELLA-dependent stimulation of ABA synthesis and ABI3 activity. EMBO J. **28**: 2259-2271.
- Radomirka N, Nevena M, Rade M and Mirjana N 2006. Effects of cytokinins on *in vitro* seed germination and early seedling morphogenesis in *Lotus corniculatus* L. J. Plant Growth Regul. 25: 187.
- Ramaih S, Guedira M and Paulsen GM 2003. Relationship of indoleacetic acid and tryptophan to dormancy and preharvest sprouting of wheat. Funct. Plant Biol. **30**: 939-945.
- Riefler M, Novak O, Strnad M and Schmulling T 2006. Arabidopsis cytokinin receptor mutants reveal functions in shoot growth, leaf senescence, seed size, germination, root development, and cytokinin metabolism. The Plant Cell **18**: 40-54.
- Satendra KM, Surekha A, Sailaja B, Sarla N and Voleti SR 2016. Transcriptome analysis of *Oryza sativa* (rice) seed germination at high temperature shows dynamics of genome expression associated with hormones signalling and abiotic stress pathways. Tropical Plant Boil. **9**: 215-228.
- Seo M, Hanada A, Kuwahara A, Endo A, Okamoto M, Yamauchi Y, North H, Marion-Poll A, Sun TP and Koshiba T 2006. Regulation of hormone metabolism in Arabidopsis seeds: Phytochrome regulation of abscisic acid metabolism and abscisic acid regulation of gibberellin metabolism. Plant J. 48: 354-366.
- Shu K, Zhang H, Wang S, Chen M, Wu Y, Tang S, Liu C, Feng Y, Cao X and Xie Q 2013. ABI4 regulates primary seed dormancy by regulating the biogenesis of abscisic acid and gibberellins in Arabidopsis. PLoS Genet. **9**: 1003577.
- Takeru G, Shusuke K, Makoto T, Shigeru S, Teruyoshi H, Nobuhiro H, Hiroshi K, Yuji K and Toshihito Y 2004. Abscisic acid in the thermoinhibition of lettuce seed germination and enhancement of its catabolism by gibberellin. J. Experim. Bot. 55(394): 111-118.
- Tan, YA, Zhao XD, Sun Y, Hao DJ, Zhao J, Jiang YP, Bai LX and Xiao LB 2018. The nuclear hormone receptor e75a regulates vitellogenin gene (al-vg) expression in the mirid bug apolygus lucorum. Insect Mol Biol. 27: 188-197.
- Van SJ and Dimalla GG 1976. Regulation of germination of pecan, *Carya illinoensis*. Z. Pflanzenphysio **78**: 66-75.
- Xue TT, Liu J, Shen YB and Liu GQ 2017a. Study on the seed germination characteristic of *Carya illinoensis*. J. Central South Uni. Forest. Tech. **11**: 42-50.
- Xue TT, Liu J, Shen YB and Liu GQ 2017b. Methods for rapid determination of pecan (*Carya illinoensis*) seed viability. Seed Sci. Tech. **45** (2): 1-10.
- Xue TT, Liu J, Shen YB and Liu GQ 2018. The microstructure of the suture in the pecan endocarp. J. Horticul. Sci. Biotech. 1-8.
- Yamaguchi S 2008. Gibberellin metabolism and its regulation. Annual Rev. Plant Biol. 59: 225-251.

Zhao Y 2010. Auxin biosynthesis and its role in plant development. Ann. Rev. Plant Biol. 61: 49-64.

Zheng H, He HY, Su WC and Peng FR 2017. Analysis of differentially accumulated proteins associated with graft union formation in pecan (*Carya illinoensis*). Scientia Horticulturae **224**: 126-134.

(Manuscript received on 16 June, 2020; revised on 31 August, 2020)